

Power BI Brochure

# Welcome to RISE INSTITUTE!

 by RISE Institute



# Ashish Barde

Microsoft Certified Data Analyst, Power BI Consultant, and Founder of  
RISE Institute

LinkedIn : @AshishsBarde

Website : RiseInstitute.tech

Contact : 797-213-1295, 932-619-1260



Message form Ashish Barde sir 🙋

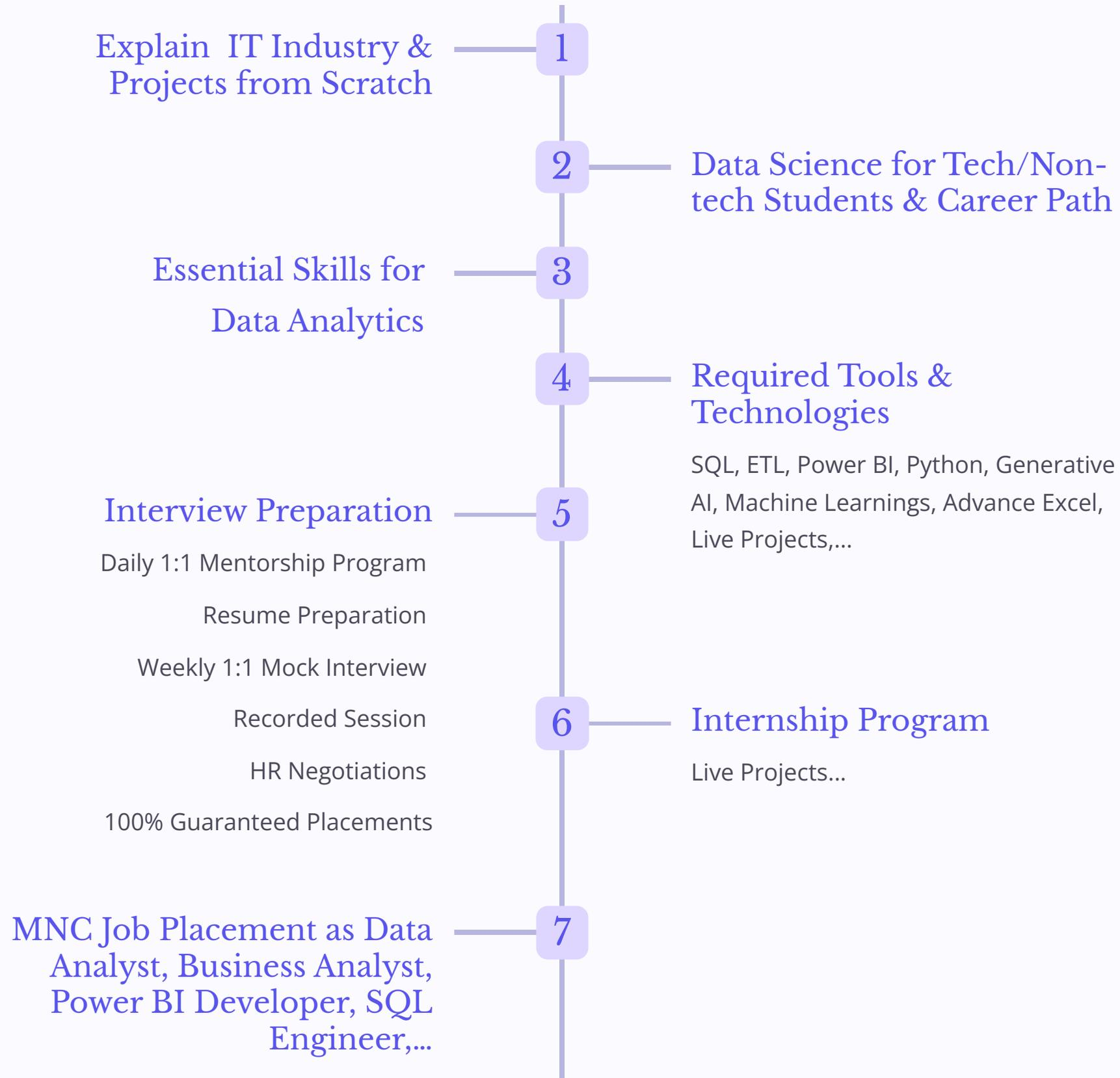


 YouTube 

**Free Data Science Masterclass with 100% Practical Proj...**

Don't miss out on this opportunity to level up your skills and increase your chances of success in the job market. Hit that...

# Road Map for Upcoming Batch



# Data Analytics Syllabus- Power BI

## 1st Week - BI Concepts

### Business Intelligence Concepts

- Descriptive Analysis
- Predictive analysis
- layers in Bi system
- Data Analytics
- Data Types
- Power BI Components

## 3rd Week - Project based Learning

### Power BI Desktop :

- DAX, Time Intelligence Functions, Calculated Tables, Calculate Columns, Row Context, Filter Context, Measures, Data Category, Summarization, Data hierarchy,
- Report View : Field Pane, Visualization Pane, Format Pane, Conditional formatting.
- All Filters : Visual Level, Page Level, Report Level, Drill Through & Drill Down

## 5th Week - Project based Learning

- Model View : Cardinality, Manage Relationship, Facts And Dimensions, ER-Diagram, Schema,
- Relationship - One to Many Cardinality (Primary Key & Foreign Key)
- Bookmark, Selection Pane, Performance Analyzer & Sync Slicers.
- Securities : Row Level Securities (RLS) - Static and Dynamic.
- Q & A, Transform Data and Publish

## 7th Week - Highlights

Real Time Project  
Resume Building Sessions,  
1:1 Mentorship  
Naukri Session, HR, &  
Manager Session.  
Weekly Mock Project  
Experience Certification

1

2

## 2nd Week - Project based Learning

**Power Query Editor :** Data Transformation with M-Code, Concatenate, Inserted, Extracted, Marge, Split, Extract, Rounding Column,...

- Append, Marge Query & AI Insights
- Manage Columns, Transpose, Pivot & Unpivot, Data Type, Number & Text Column
- Custom, Conditional & Index Column, Date & Time functions.
- Data Profiling & Column Profiling

3

4

## 4th Week - Project based Learning

### Interactive Dashboards with Build-in & custom visuals

- Data View : DataType, Format & Preview.
- Data Sources : XML, CSV, PDF, Folder with Combine Files, Enter Data,
- Normalization, De-Normalization Concepts
- SQL Server - Import & Direct Query

5

6

## 6th Week - Project based Learning

Power BI Services :

Workspace, My Workspace, Premium vs Pro, DataSets, Dashboards, RLS,...

Power Apps, Admin, Member, Contributor, Viewers Access.

Gateway Installations - Personal & Standard

👉 SSIS

👉 ETL Project

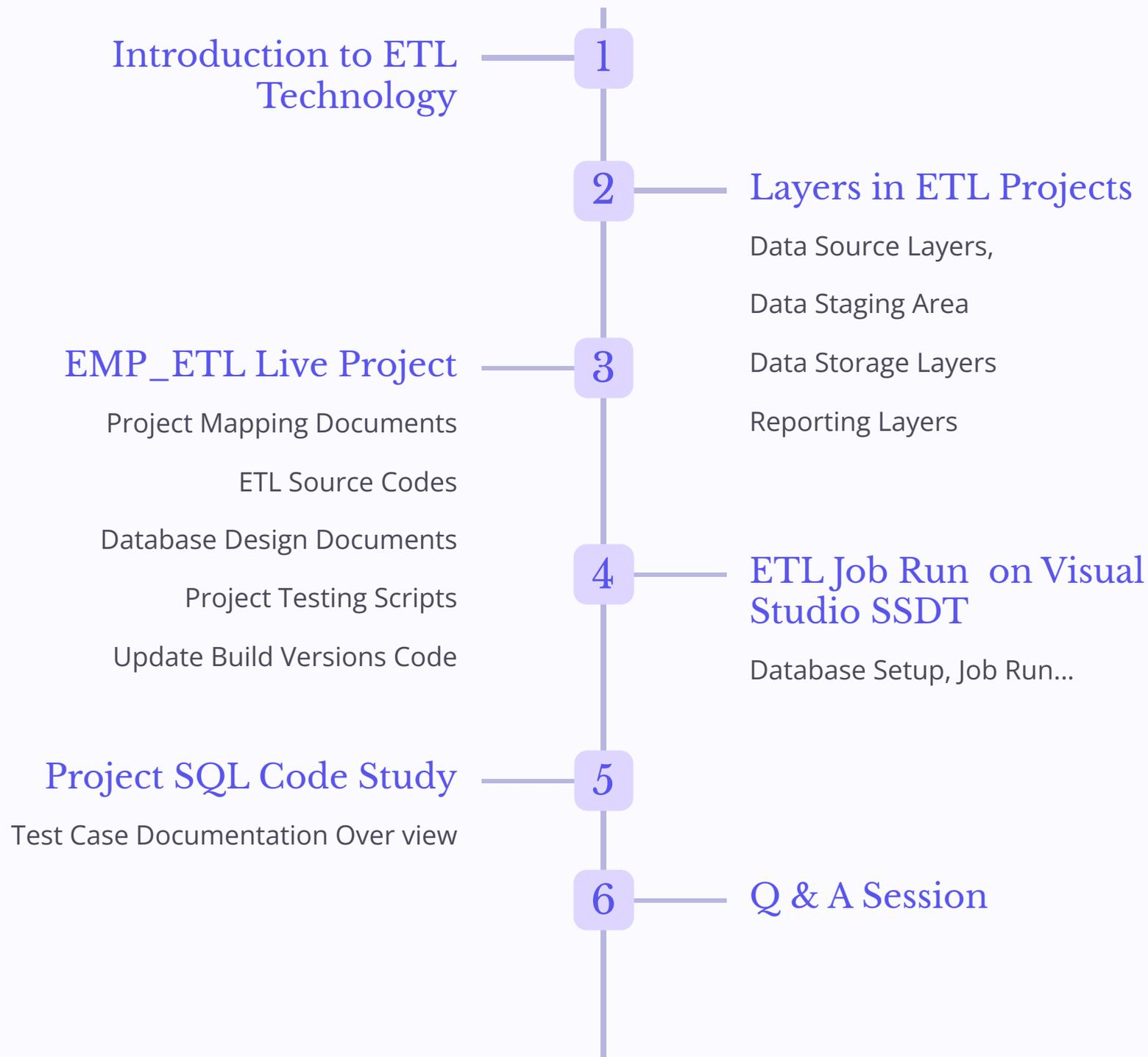
👉 HR, Manager Session

7

8

## Q & A Session

# Data Analytics Syllabus - ETL



Click here to watch Rise Institute Testimonials: 



 YouTube   
**Discussion with Harsh...**  
#carreradvice #package  
#itjobs #jobready Don't...

Name : Harshal M.  
Company : Palfinger  
**Package : 21+ LPA**



 YouTube   
**Discussion with Akash...**  
#datasciencecareer  
#dataanalytics #jobready...

Name : Akash G.  
Company : National Stock  
Exchange (NSE)  
**Package : 8+ LPA**



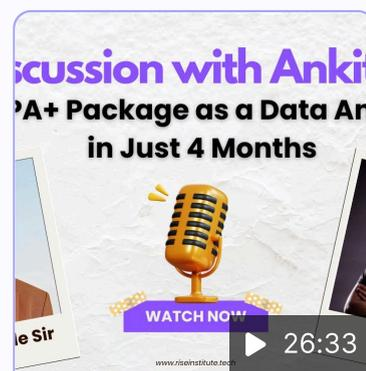
 YouTube   
**Discussion With Rakes...**  
Don't miss out on this  
opportunity to level up yo...

Name : Rakesh H.  
Company : Signant Health,  
USA.  
**Package : 10+ LPA**



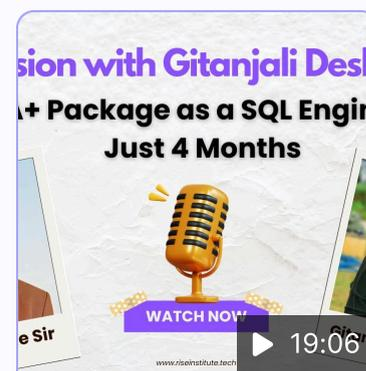
 YouTube   
**Data Science ...**  
#datascience  
#dataanalytics...

Name : Sarika S.  
Company : Secur  
**Package : 9+ LPA**



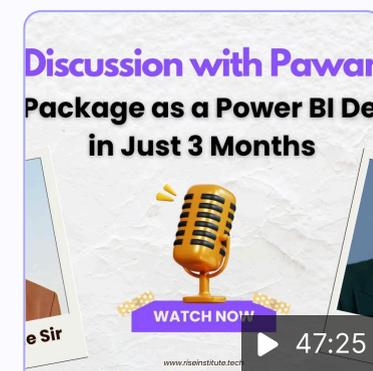
 YouTube   
**5.Interview Se...**  
Discover an  
inspiring journey...

Name : Ankit B.  
Company :  
BookMyShow.  
**Package : 18+ LPA**



 YouTube   
**6."Breaking Ba...**  
Discover the awe-  
inspiring journey...

Name : Gitanjali D.  
Company : TCS  
**Package : 9+ LPA**



 YouTube   
**Discussion wi...**  
#datasciencecare  
er #dataanalytic...

Name : Pawan J.  
Company : Kernshell  
**Package : 9+ LPA**

and many more...

# RISE Upcoming Batch Schedule:

Free Masterclass & Doubts Clearing Sessions -

[Click here to Join Community](#)

1

Adv Excel Masterclass IT24  
02/06/2024,  
Time : 12:00 PM

[Click here to Book a Seat - IT24](#)

2

Power BI Masterclass IT25  
09/06/2024,  
Time : 12:00 PM

[Click here to Book a Seat - IT25](#)

3

Python AIML Masterclass IT26  
16/06/2024,  
Time : 12:00 PM

[Click here to Book a Seat - IT26](#)

4

SQL Masterclass IT27  
23/06/2024,  
Time : 12:00 PM

[Click here to Book a Seat - IT27](#)

## Limited Offer for Limited Time up to 80% off!

RISE INSTITUTE Fees Structure :

Batch Code	Course Name	Batch Duration	Course Fees
Data Science	Advance Excel, SQL, ETL , Power BI , Database Development, Visualization, Python Programming, Generative AI & Machine Learnings, <b>1:1Mentorship,</b> <b>100% Guaranteed Placement Program.</b>	~ 6 months	50,000/- <del>1,60,000-</del>
Data Analytics	Advance Excel, SQL, ETL , Power BI , <b>1:1Mentorship,</b> <b>100% Guaranteed Placement Program.</b>	~4 months	40,000/- <del>1,00,000-</del>
1:1 Mentorship	1:1 Interview Preparation & Resume Building, Naukri Profile, HR Negotiation, Technical Support, etc ... <b>100% Guaranteed Placement Program.</b>	~3 months	20,000/- <del>60,000-</del>
EXCEL	Advance Excel with AI Features.	~1 month	5000/- <del>12,000-</del>
Python AIML	Python Programming, Generative AI & Machine Learnings.	~2.5 months	10,000/- <del>25,000-</del>
SQL	SQL - PLSQL,TSQL Developer	~1.5 months	15,000/- <del>25,000-</del>
Power BI	Power BI Developer	~2 months	15,000/- <del>25,000-</del>
SQL & PowerBI	Database Development & Visualization	~3.5 months	25,000/- <del>50,000-</del>

### Hands-on Training Includes:

- Live Projects
- Comprehensive Notes and Codes
- Live Recorded Videos
- Daily 1:1 Mentor Interaction
- Daily Task
- Assignments

### Extra Benefits Include:

- Internship Opportunities
- HR Negotiation
- Manager & Technical Sessions
- Resume Building Sessions
- Naukri Session
- 100% Job Guarantee

### RISE Data Science & Analytics - IT23, IT24, IT25 & IT26 Batch Details:

Batch Name	Start Date	5 Day FREE Demo Session Available:
IT24 - Advance Excel	Monday, 3rd June 2024	<a href="#">Click here to Book a ...</a>
IT25 - Power BI	Monday, 10th June 2024	<a href="#">Click here to Book a ...</a>
IT26 - Python AIML	Monday, 17th June 2024	<a href="#">Click here to Book a ...</a>
IT27 - SQL Masterclass IT27	Monday, 24th June 2024	<a href="#">Click here to Book a ...</a>

[Click here to Connect with Pratik sir for Admission related Queries](#)

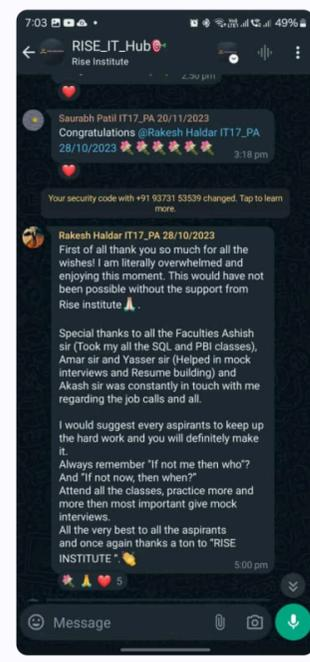
# RISE Institute's Testimonials & Google Page:



## RISE Institute, The best Data Science Training Institute Navi Mumbai.

4.8 ★★★★★ 705 Google reviews

Software training institute in Navi Mumbai, Maharashtra



and many more...

[Click here to Search us on Google](#)

[Click here for Rise Testimonials](#)

# About RISE Institute & Team

Rise Institute: A leading corporate training institute, specializing in data science and analytics. Fulfilling your career in the booming world of data! We empower you with skill-building training and real-world experience to become a highly skilled Data Analyst, Business Analyst, Power BI Developer, Database Developer, or Data Scientist.

**Pratik Wasnik**

**Co-Founder**

@Data Analyst, Operation  
Specialist.

**Minal  
Gopnarayan**

**Co-Founder**

@Market Analyst

**Suyash Kamble**

**Digital Marketing Head**

@Data Analyst, Manager.

**Akash Pawar**

**Mentorship Head**

@Data Analyst, Manager.

**Supriya Singh**

**HR Manager**

@Business Analyst,  
Manager.

**Priya Balpande**

**HR Manager**

@Business Analyst,  
Manager.

**Sanjivni Ma'am**

**Data Science Faculty**

@Data Analyst, Python AI  
ML

**Amar Sir**

**Head Mentor**

@Microsoft Certified Data  
Analyst, Power BI Developer

**Yasir Sir**

**Head Mentor**

@Microsoft Certified Data  
Analyst, Power BI Developer

**Sumit Kulkarni**

**Business Consultant**

@ Data Analyst, Power BI Developer